



# **Technical Industrial Problem Solving and Failure Investigation at LPD Lab Services**

Dr Stephen Jenkins – Managing Director / Principal Scientist
Composites / Advanced Engineering Show 2013 (NEC) - 13<sup>th</sup> November 2013
RAPRA Session Invited Speaker





### Who are LPD Lab Services?



- Mix of analytical industrial chemists, materials scientists / engineers, physicists (Over 180 man-years experience 9 technical staff)
- Access to Consultants and Trusted Partner Laboratories
- Diverse product and process manufacturing knowledge.
- Experienced and pragmatic problem solvers.
- Used to providing quick and effective solutions to deal with unusual problems
- Diverse laboratory equipment right tools for job!
- Skilled in bespoke sample preparation without interfering with physical and chemical structures.
- Flexible / proactive approach to scope of work.



## Introduction to Specialities of LPD Lab Services

#### **Specialties:-**

- Physical Analysis
- Chemicals Analysis.
- Materials analysis and materials engineering
- Surface analysis
- Bespoke tests and measurements
- Problem Solving
- Consultancy
- Reverse Engineering / Deformulation
- Product and process development.

#### **Key Factors –**

Competent, Experienced, Fast, Adaptable and communicative Turn complex data into understandable practical information.

#### **Accreditations** -

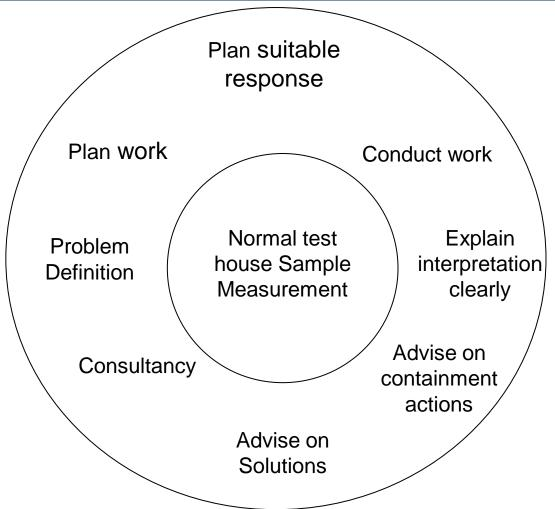
ISO 17025:2005 (laboratory)







## **Problem Solving Approach – Beyond a Test House**





#### Support specialising in:-

- Product development.
- Competitor benchmarking.
- Industrialisation and Ramp up
- Production Rejects
- Field Failure Customer return.

#### **Problem Solving Methodology:-**

- 6 Sigma
- 8D
- Kepner Tregoe (KT)



## **In House Laboratory Techniques**



Surface Analysis / Surface Science.
•XPS, SIMS, AES, Contact Angle.



Scanning Electron Microscopy (SEM) / EDX



**Optical Microscopy / Image Analysis** 




**Chemical Analysis** 


•FTIR, AAS, XRF, ICP-MS GC, GC-MS, HPLC, IC, UV/Vis-(NIR) TGA, Wet Chemical



**Mechanical Properties** 

Tensile and hardness testing








## **Particle Contamination Identification and Elimination**

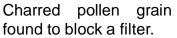
- Particle contamination is problematic for many industries.
- Isolating and characterising the particles (with Optical Microscopy, SEM / EDX, FTIR and SIMS) can yield a likely source.

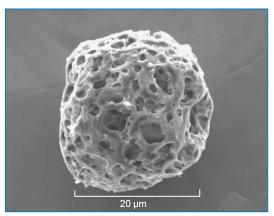
#### Perform this work on virtually any type of sample, including:

- Liquid samples suspended particles (in raw materials or process chemicals).
- Filters / Membranes.
- Product surfaces and under transparent polymer layers eg Pre-preg surfaces, in laminated structures.



Metal oxide particle with characteristic machine marks

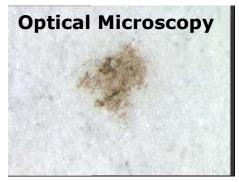






### **Buried Particles in Laminate**

Particle identification, isolation, characterisation and type matching in a laminate.



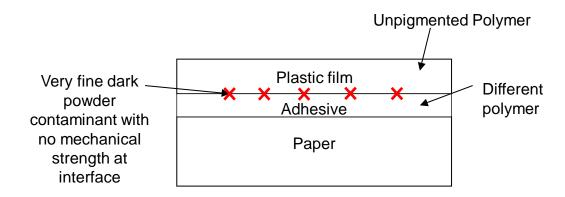
150µm diameter particle

Dismantle laminate under microscope.

#### OR

 Solvent removal of over-layers without disturbing physical and chemical structure so causal link can be proved.

SEM/EDX showed particles in raw and finished laminate materials chemically and physically similar (iron oxide + other elements) to confirm supplier was source.





## Materials Problems with Composites, Plastics and Coatings?

#### **Plastic Moulding Cracking Over Life**

Moulding conditions can leave residual stress:

Relieved over life giving cracking (Environmental Stress Cracking - ESC)

- Solvent or cleaning agents give polymer chains mobility Cracks.
- Affected by filler contents, filler types, size shape and distributions (Optical microscopy, SEM, PSD)
- Polymer crystallinity.

#### Shrinkage

- Mobile species like plasticisers or low molecular weight polymer can leach out under heat.
- Change mechanical properties.
- Cause delamination.








## **Materials Problems with Plastics and Coatings?**

#### **Depolymerisation / Degradation**

- Stabiliser concentration problems Material less robust.
- Hydrolysis (FTIR).
- Oxidation (FTIR).
- Free radical attack (FTIR).
- Attack by mobile metallic ions (AAS).
- Chlorine embrittllement in Polyacetal (IC, SEM/EDX, SIMS)...








## **Mechanical Property or Moulding Distortion Issues**

- Wrong Volume fraction of reinforcement fibres (TGA).
- Insufficient 'Size' applied Poor matrix fibre load transfer.
- Moulding conditions left short fibre incorrectly distributed.
- Excess mould release agent.
- Plasticisers leaching out to surface (XPS or SIMS).
- Contaminants at Pre-preg interface (SEM, FTIR or Surface Analysis).
- Depolymerisation Chain Scission.
- Environmental Stress Cracking (ESC).
  - Hydrolysis Moisture attack so polymer changes FTIR, XPS, SIMS, TGA.
  - Discolouration and UV radiation attack FTIR, SIMS.
  - 'Size' effects diffusion rates as fast path to interior.
  - Temperature and humidity affects



Carbon Fibre Composite Fracture Surface



### **Delamination in Products**

#### **Delamination:**

- Incomplete Resin Curing.
- Weak boundary layers Residual release agents, interfacial or particle contamination.
- Poor surface treatments (eg Corona discharge)
- Coatings cured too fast during application or mix wrong (FTIR/XPS and look at recipe and process.)
- XPS, FTIR and SEM to check for residual release films.
- Poor cleaning.
- Water Ingress.
- Corrosion Issues.

SIMS or XPS determination of residual mould release agents or plasticisers surface segregating giving delamination problems




Figure 1 - Carbon Fibre Fracture Surface

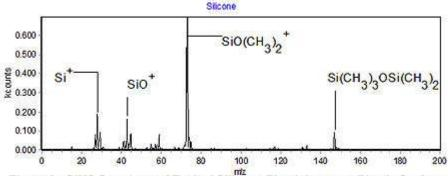


Figure 2 - SIMS Spectrum of Typical Silicone Plasticiser on a Plastic Surface



## **Summary and Final Comments**



#### **Effective Problem Solving Needs...**



- Experienced analytical staff to recognise failure mechanisms.
- Combine interpretation from multiple techniques.
- Act as extra R&D manpower / consultants for customer.
- Actively input into product and process modifications.
- Add value input when analysts have close understanding of the product and design requirements.
- Adaptable and react fast.

Any Questions?

**LPD Lab Services Ltd** 

www.lpdlabservices.co.uk enquiries@lpdlabservices.co.uk Tel. 01254-676074